

PRODUCT GUIDE

The simple, powerful vision sensors from Cognex





Powerful Things Come in Small Packages


Checker[®] is an all-in-one vision sensor with built-in lighting and a variable working distance, capable of inspecting over 6000 parts per minute — all in a package small enough to fit into tight spaces.

The Checker 200 Series has four models:

- Checker 200 ... part detection
- Checker 201 ... part detection and inspection
- Checker 202 ... ladder logic
- Checker 232 ... the capabilities of Checker 202, with the ability to inspect small features



SensorView[™] 350 is a compact, rugged, panel-mount display for Checker 200 Series vision sensors. More than just a display, SensorView provides production statistics and a user-definable view of the parts that Checker is inspecting. This enables operators to easily monitor their production process, change jobs, or retrain patterns without a PC.



The Smart Vision Sensor

Looking for the easiest, most affordable way to error-proof your manufacturing process?

The original Checker defined the vision sensor category, taking the best attributes of photoelectric sensors and adding so much more for manufacturers and machine builders. The new Checker 200 Series vision sensors have once again redefined their class. And, the optional panel-mounted SensorView display allows users to see what Checker sees — without a PC.



Checker detects a part by finding an actual part feature, such as the apple graphic on top of the juice boxes. This provides extremely reliable part detection, unattainable with photoelectric sensors. The optional SensorView display lets users see exactly what's being inspected, as well as production statistics.

Checker Advantages:

Inspects features that other sensors cannot.

Because Checker understands what it sees, it can inspect features that other sensors can't, such as a code printed on a label.



Inspects multiple part features simultaneously.

There's no limit to the number of part features you can inspect with a single Checker!



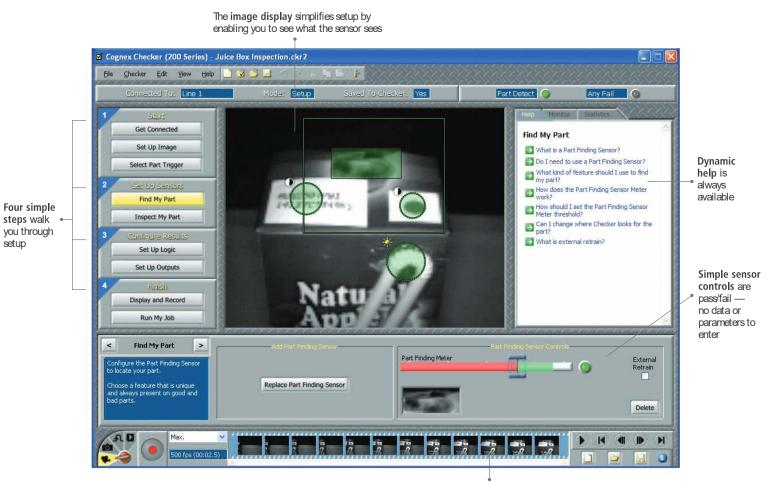


Overcomes varying part positions.

Parts on a line typically vary in position, and Checker tracks all of them without requiring precise part handling.

Simple Setup

Checker is simple to set up and operate. Even a first time user can have it up and running in minutes — without training. Simply select the built-in part finding sensor ... place inspection sensors on the features to inspect ... then check it with Checker!



Play a filmstrip back in slow motion, or review recent part failures Like a video recorder, Checker actually records video of parts!

The Checker Part Finding Sensor has three important advantages:

- Detects a part by locating a feature on the part, not just an edge
- Tracks parts in varying positions along the production line, overcoming imprecise part positioning
- Does not require additional sensors to determine if a part
 is present

Checker's unique inspection sensors provide the most reliable way to inspect your part:

- Brightness sensors look for dark or light areas on the part
- Contrast sensors look for areas on the part that contain both bright and dark areas: date codes, threads, and many other part features.
- Pattern sensors understand what your part features look like. When a pattern sensor sees a feature that looks like what it was trained on, it lets you know.

Reliable Error-Proofing for All Industries

No matter what the industry, Checker delivers reliable inspection results for manufacturers and machine builders.



Food and beverage

- · Presence of inkjet and laser-printed codes
- Assurance that all bottles are in case
- Presence of caps, labels, and tamper seals
- Verification that bag is dosed before sealing
- Detection of registration graphics



Date code present

Date code missing



Consumer products

- Presence of spray nozzles
- Orientation of bottles, containers and flip caps
- Assembly of cosmetic applicators
- Verification of product packaging





Safety seal present

Safety seal missing



Electronics

- Orientation of <u>connectors on feeder bowls</u>
- Verification of connector assembly
- Orientation of components
- Presence of components after assembly
- Verification of LED illumination
- Assembly of batteries






Capacitor oriented correctly

Capacitor oriented backwards



Automotive

- Machine builder component inspection systems
- Presence of weld nuts, springs, fasteners, and sealants
- Detection of double bearings
- Orientation of parts on feeder bowls
- Verification that parts are shot-peened, threaded, or staked





All brake pads in tray

Several pads missing

Speci leations

CHECKERVISION	SENSORS
LIGHTING	
Illumination	Integrated red, green, and cyan LEDs
EXTERNAL TRIGGER	INPUT
Input ON	> 10VDC (> 6mA)
Input OFF	< 2VDC (< 1.5mA)
Protection	Opto-isolated, polarity-independent
OUTPUTS	
Output	Solid state switch
Rating	100mA, 24VDC
Max voltage drop	3.5VDC@100mA
Max load	100mA
Protection	Opto-isolated, protected from short
	circuit, overcurrentand reverse
	polarity
ENCODERINPUTS	
Encoder type	300 kHz (max) quadrature encoder.
71	Open collector and di Perential output
ON/OFF	50% nominal
Load	50% encoder maximum
TERMINATION	
12-Pin M12 connecto	ldSBMini-Breceptacle
POWER	
Voltage	+24VDC (22-26VDC)
Current	250mA max
MECHANICAL	
Dimensions	67mm (2.64in) H x 41mm (1.61in) W x 60mm (2.36in) D
Weight	100g (3.5oz)
MODES OF OPERAT	ION
Internal part trigger	, external part trigger, free running
ENVIRONMENTAL	
Operating temperat	ture 0° to 50°C (32° to 122°F)
Storage temperatur	· · · · · · · · · · · · · · · · · · ·
Operating humidity	
Operating altitude	4000m maximum
Shock	80Gs for 5ms on each axis
	(per IEC 68-2-2)
	u/

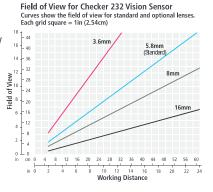
COGNEX

QLC 537 Progress Drive Hartland, WI. 53209 Phone: (262) 367-1 400 Fax: (262) 367-1 405 Toll Free: (800) 837-1 309 Email:info@glc-labeling.com

ENVIRONMENTAL (co	ntinued)
Vibration	10Gs (10-500Hz) per IEC 68-2-6
Protection	IP67
SCERTIFICATIONS	
CE, cCSAus, FCC, RoH	S
MINIMUM PC REQUIR	EMENTS (Only required for setup)
Operating systems	Microsoft̃ Windows̃ Vista [™] , XP", or 2000" SP4
RAM	128 MB RAM
USB	USB 1.1 (2.0 recommended for
	best performance)
Screen resolution	1024 x 768 (96 DPI) or
	1280 x 1024 (120 DPI) display







For more information, please visit www.cognex.com

CHECKER SENSORS

Model	Part Number	I/O Cable Included
200	CKR-200-001	Flying Leads
201	CKR-201-001	Flying Leads
	CKR-201-002	I/O Box
202	CRK-202-001	Flying Leads
	CRK-202-002	I/O Lead
232	CKR-232-001	Flying Leads
	CKR-232-002	I/O Box
	accessories	
15.8mn		Checker software CD
tandard USB cable		SB connector cover
Quick Start Guide		Mounting screws
Allen v	vrench (for focus	lock)
Optional	Accessories	
CKR-200	-IOBOX	Checker I/O box
CKR-200	-BKT	Adjustable bracket
CKR-200	-LENSKIT	Lens Kit
CKR-200	-CBL-USB	IP67 USB cable
CKR-200	-CBL-EXT	I/O extension cable (5m)
SENSOF	RVIEW 350 VIEN	WER
Models	Supported (Checker 201,202, 232
User-Sel	ectable Language	es English, German, Italian,
	0.0	French, Spanish, Japanese,
		Chinese (Simpli Ed),
		Chinese (Traditional), Korean
POWER		
	ng voltage	+24VDC (22-26VDC)
	onsumption	275mA@+24VDC
		275IIIA@+24VDC
ENVIRON	NMENTAL	
Operatir	ng temperature	0°Cto 50°C(32°Fto 122°)
	ng humidity	0 to 90%, non-condensing
Storage	temperature	-20°Cto 80°C(-4°Fto 176°F)
	humidity	0 to 90%, non-condensing
Shock		80G x 5ms (IEC 68-2-2)
Vibration	1	10Gs (10-500Hz) per IEC 68-2-6
Altitude		4000m
Protectio	วท	IP65
CERTIFIC	ATIONS	
CE, cCSA	us, FCC, RoHS	
MODELS	8	
Part Nun	-	Description
SV-350-0		SensorView 350 panel-mount
	/00	display

Companies around the world rely on Cognex® vision to optimize quality and drive down costs.

© Copyright 2008, Cognex Corporation. All information in this document is subject to change without notice. Cognex and Checker are registered trademarks of, and SensorView is a trademark of, Cognex Corporation. All other trademarks are the property of their respective owners. Printed in the USA. Lit. No. MK6332-0108