360a Label Applicator

360a SERIES



QLC, Inc. (800) 837-1309

The 360a Series Label Applicator evolved from the industry standard 360 Series Platform.





Tamp Module





PILL

Setting Global Standards
One Customer at a Time

www.QLC-labeling.com

360a Label Applicator

Features:

The 360a Series Label Applicator evolved from the industry standard 360 Series Platform. The 360a can be configured as a merge, blow-on or tamp-blow applicator, 5", 7.5" or 10" widths and each module can also be easily switched to the opposite hand with few or no change parts in a mimimum amount of time. All units are stepper motor driven to include State-of-the-art electronics and a "Self-teaching" label sensor. File encryption of the 360a allows for easy "on-site" software revisions and upgrades.

Stepper Motor

The 360 stepper drive uses a micro pulse driver for increased accuracy and performance, and is programmable to dispense labels at up to 3000 inches per minute.

Control

The 360a features a combined power supply, amplifier and position controller to comprise a single drive package. The new single axis digital stepper / servo controller controls up to five tasks simultaneously plus management of variables with expanded I/O making this drive well-suited for the most demanding production applications. The 360a controller is also equipped with onboard I/O prewired to external connectors to accommodate the following:

low labelsingle, double or triple lightstackweb breakencoder velocity compensationloose loop controlproduct shape profilingimprintingzero downtime configuration

Each machine is shipped preprogrammed and can have the additional hardware installed at a later date for simple "plug-n-play" operations. The electronic control assembly is packaged as a module and can be easily removed for repair or replacement, eliminating costly downtime and servicing.

Operator Interface

The 6", 256 color, TFT touch screen operator interface provides a bold, bright, high contrast display with self-diagnostic platforms and multi-level intuitive set-up features

Electrical:

120 VAC, 50/60 Hertz, Single Phase, 5 amps. 240 VAC available

Air Consumption:

Up to 4 CFM at 60-90 psi.

Labeling Speeds:

Programmable to 3000 inches per minute with secondary unwind and vacuum takeaway. Programmed with speed profiling ability.

Product Sensing:

Retroreflective scanner provided as standard, other types available.

Label Sizes:

	Minimum	Maximum
Air Blow	3/4" wide x 3/4" L	7.5" wide x 9" L
Merge	3/4" wide x 3/4" L	10" wide x 20" L
Tamp	3/4" wide x 3/4" L	10" wide x 10" L

Label Roll Size:

Maximum 12" OD x 3" ID core

Optional 16" OD or 20" OD x 3"or 6" ID cores

Label Placement:

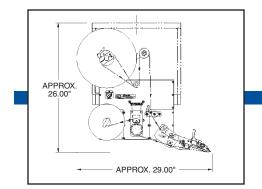
+/- 1/32"

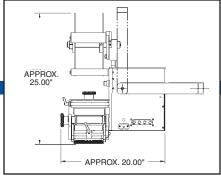
Dimensions:

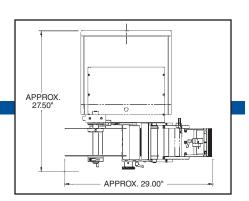
 Air Blow
 28" wide x 24" Tall x 27-1/2" Deep

 Merge
 29" wide x 25" Tall x 27-1/2" Deep

 Tamp
 28" wide x 22-1/2" Tall x 27-1/2" Deep







QLC, Inc. 537 Progress Drive Hartland, WI 53029 www.QLC-labeling.com

(800) 837-1309 www.QLC-labeling.com